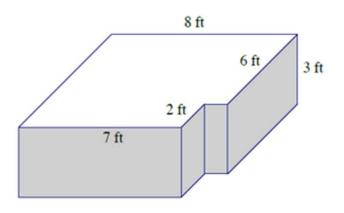
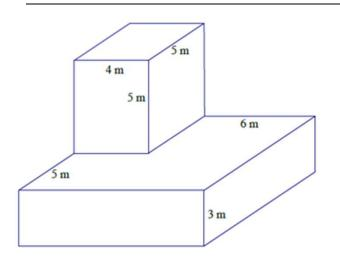
Surface Area Worksheets

Determine the surface area of the right prisms.

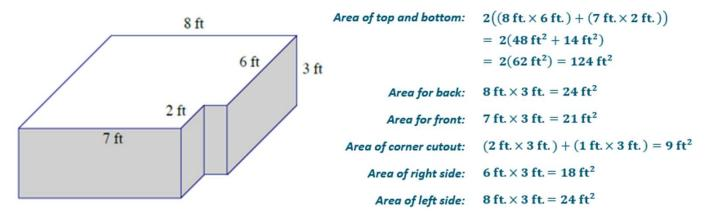




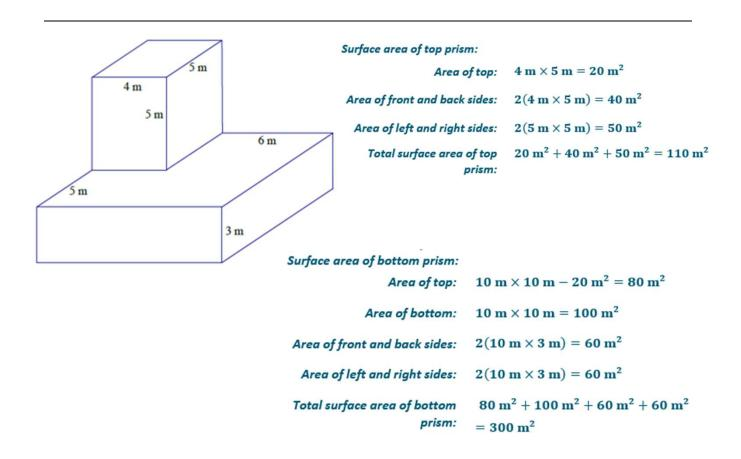
Go to onlinemathlearning.com for more free math resources

Surface Area Worksheets

Determine the surface area of the right prisms.



Surface area: $124 ft^2 + 24 ft^2 + 21 ft^2 + 9 ft^2 + 18 ft^2 + 24 ft^2 = 220 ft^2$



Surface area: $110 m^2 + 300 m^2 = 410 m^2$

Go to onlinemathlearning.com for more free math resources