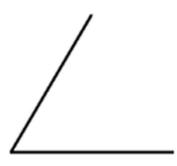
## "Drawing Shapes" Worksheets

Name

Date\_\_\_\_\_

Listen to the directions.

First, draw the missing line to finish the triangle using a ruler. Second, color the corners red. Third, draw another triangle.



First, use your ruler to draw 2 lines to make a square. Second, color the corners red. Third, draw another square.

First, draw a triangle using your ruler. Second, draw a different triangle using your ruler. Third, show your pictures to your partner.

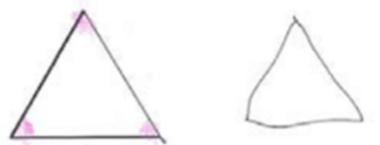
## "Drawing Shapes" Worksheets

Na	m	0
INU	"	С

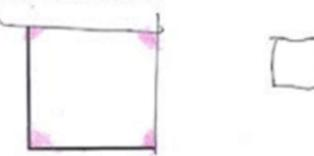
Date

Listen to the directions.

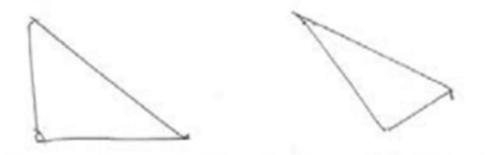
First, draw the missing line to finish the triangle using a ruler. Second, color the corners red. Third, draw another triangle.



First, use your ruler to draw 2 lines to make a square. Second, color the corners red. Third, draw another square.



First, draw a triangle using your ruler. Second, draw a different triangle using your ruler. Third, show your pictures to your partner.



Go to <u>onlinemathlearning.com</u> for more free math resources